## ELBERT & HIGHWAY 86 METROPOLITAN DISTRICT NOTICE OF REGULAR BOARD MEETING AND AGENDA

## Tuesday, June 6, 2023-6:00 PM

NOTICE IS HEREBY GIVEN that a Regular Meeting of the Board of Directors of ELBERT & HIGHWAY 86 METROPOLITAN DISTRICT, Elbert County, Colorado has been scheduled Tuesday, June 6, 2023, at 6:00 PM at the location below for the purpose of addressing those matters in the Agenda set forth below.

## Legacy Academy, 1975 Legacy Circle, Elizabeth, Colorado 80107

#### **DIRECTORS**:

Larry Gable, President, Term to 2027 Bradford Eidt, Secretary/Treasurer – Term to 2027 Ronald Renk, Jr., Director -Term to 2025 Jeffrey Massey, Director -Term to 2025 Steve Christofferson, Director -Term to 2025

#### **AGENDA**

#### 1) ADMINISTRATIVE MATTERS

- a) Call to Order & Declaration of Quorum
- b) Confirm any Potential Conflicts of Interest
- c) Discussion and Approval of the Agenda
- d) Organization of Board Positions
- e) Approval of Minutes December 6, 2022

## 2) LEGAL MATTERS

## 3) FINANCIAL MATTERS

a) Review of Unaudited Financial Statement

## 4) OLD BUSINESS

- a) Tender Offers on Current Bonds for Early Retirement of Debt
- b) Discussion of Tract P Easement
- c) Discussion of Street Signs to Comply with Elbert County Standards

## 5) NEW BUSINESS

- a) Asphalt Bid Review
- b) Discuss Fence Repairs Needed
- c) Pond Status
- d) Insurance Policy for Metro District
- e) Discuss Gazebo Improvements

## 6) PUBLIC COMMENT

Comments will be limited to 3 minutes.

#### 7) ADJOURNMENT





## MINUTES OF A SPECIAL MEETING OF THE BOARD OF DIRECTORS OF THE ELBERT & HIGHWAY 86 METROPOLITAN DISTRICT HELD DECEMBER 6, 2022 AT 6:00 PM

Pursuant to posted notice, the special meeting of the Board of Directors of the Elbert and Highway 86 Metropolitan District was held on Tuesday, December 6, 2022 at 6:00 PM, at 1975 Legacy Circle, Elizabeth, CO 80107, and virtually via video teleconference.

## ATTENDANCE

<u>In attendance were Directors</u>: Larry Gable, President Bradford Eidt, Secretary/Treasurer Ronald Renk, Jr., Director Jeffrey Massey, Director Steve Christofferson, Director

<u>Also in attendance were:</u> Jason Downie, Esq., Susemihl, McDermott, & Downie, P.C. Kevin Walker, WSDM Adam Noel, WSDM Members of the Public

## 1. ADMINISTRATIVE MATTERS

- a. Call to Order & Declaration of Quorum: Mr. Noel called the meeting to order at 6:05 PM and declared a quorum.
- b. Confirm any Potential Conflicts of Interest: The Board had previously filed Disclosure of Potential Conflict of Interest Statements with the Board and with the Secretary of State at least seventy-two (72) hours in advance of the meeting in accordance with statutory requirements.
- c. Discussion and Approval of the Agenda: The Board approved the Agenda as presented.
- d. Consider Approval of Meeting Minutes from May 17, 2022: Director Christofferson moved to approve the May 17, 2022 Meeting Minutes as presented; seconded by Director Eidt. Motion passed unanimously.

## 2. LEGAL MATTERS

- a. Discussion of Facility Fee at 295 High Meadow Loop: The Board discussed the Facility Fee at 295 High Meadow Loop with legal counsel. Director Eidt moved to direct Mr. Downie to prepare and send the Notice of Intent to Lien for 295 High Meadow Loop; seconded by President Gable. Motion passed unanimously.
- b. Review and Consider Approval of the 2023 Election Resolution: Mr. Noel presented the 2023 Election Resolution and noted it designates Kevin Walker with WSDM as the Designated Election Official. After review, Director Eidt moved to approve the 2023 Election Resolution; seconded by Director Christofferson. Motion passed unanimously.

- c. Review and Consider Approval of the 2023 WSDM Engagement Letter: The Board amended the 2023 WSDM Engagement Letter to reflect the new cost of \$2,500 per month. Director Eidt moved to approve the 2023 WSDM Engagement Letter as amended; seconded by Director Christofferson. Motion passed unanimously.
- d. Review and Consider Approval of the BiggsKofford 2022 Audit Letter: The Board requested Mr. Walker negotiate a lower fee with BiggsKofford. The Board tabled this item.
- e. Review and Consider Approval of the 2023 Administrative Resolution: Mr. Walker presented the 2023 Administrative Resolution. The Board designated a physical posting location, scheduled 2023 Board meetings on an as-needed basis, and opted out of the Workers Comp. After review, Director Renk moved to approve the 2023 Administrative Resolution as amended; seconded by Director Eidt. Motion passed unanimously.

## **3. FINANCIAL MATTERS**

- a. Review of Unaudited Financial Statements: Mr. Noel presented the Unaudited Financial Statements. After review, President Gable moved to accept the Unaudited Financial Statements through November as presented; seconded by Director Renk. Motion passed unanimously.
- b. Approval of Current Payables: Mr. Noel noted the payables will be sent via email and Bill.com around the 15<sup>th</sup> of the month for approval.
- c. Conduct Public Hearing to Consider Adopting 2023 Budget: Director Renk moved to open the Public Hearing for consideration of adopting the 2023 Budget; seconded by Director Eidt. Motion passed unanimously. After no public comment, Director Eidt moved to close the Public Hearing; seconded by Director Renk. Motion passed unanimously. Mr. Noel presented the 2023 Budget and noted the O&M mill levy is 14 and the debt service mill levy is 39 for a total of 53. Director Renk moved to approve the 2023 Budget as presented; seconded by President Gable. Motion passed unanimously.

## 4. NEW BUSINESS

- a. Discussion of Tract P Easement: The Board discussed the Tract P easement and options. Mr. Walker noted they have asked a Surveyor for a proposal regarding the option of repurposing the easement. Mr. Walker will report back on this issue.
- b. Tender Offers on Current Bonds for Early Retirement of Debt: The Board discussed tender offers on current bonds for early retirement of debt. Mr. Walker will reach out to DA Davidson to see how the District could tender offers and will report back to the Board.
- c. Discussion of Street Signs to Comply with Elbert County Standards: Mr. Walker reported that he will get a proposal for street signs. The Board discussed the option of refurbishing the current street signs.
- d. Discussion of Traffic Signal at Legacy Circle and Highway 86: The Board discussed new traffic signals going in at Highway 86 and the west side of Legacy Circle.
- **5. PUBLIC COMMENT:** A member of the public discussed traffic concerns in the area and poorly designed traffic flow. He asked if the District was involved with the water. The Board explained the Commercial District manages the water and handles the water billing. He noted issues with the water meters.

A member of the public complimented the Board and noted how much better things are now than they were a couple years ago.

6. ADJOURNMENT: There being no further business to come before the Board at this time, Director Eidt moved to adjourn the meeting at 7:03 PM; seconded by Director Renk. Motion passed unanimously.

Respectfully Submitted,

Secretary for the Meeting



## Elbert & Highway 86 Metro District Balance Sheet As of April 30, 2023

ASSETS Current Assets Clecking/Savings Colo Trust 4001 9,561.17 Colo Trust 8002 897,026.15 First Bank Checking 11,577.06 UMB-2016 Reserve Fund 131.2 1.884.54 UMB-2016 Reserve Fund 131.3 379,820.85 Total Checking/Savings 1.304,658.26 Accounts Receivable Accounts Receivable 14,000.00 Other Current Assets 228,084.22 Total Checking Savings 2,58,084.22 Total Checking Savings 2,58,084.22 Total Current Assets 2,58,084.22 Total Current Assets 1,576,742.48 TOTAL ASSETS 1,576,742.48 TOTAL ASSETS 1,576,742.48 TOTAL ASSETS 1,576,742.48 Total Current Liabilities 2,233,50 Total Other Current Liabilities 4,820,000,00 Series 2016 Bonds 4,820,000,00 Total Liabilities 2,233,50,53 Long Term Liabilities 4,820,000,00 Total Liabilities 4,820,000,00 Total Liabilities 4,820,000,00 Total Liabilities 2,233,50,53 Equity 0,271,771,26 Total Current Liabilities 2,233,50,53 Equity 0,271,771,271,271,271,271,271,271,271,271		Apr 30, 23
Checking/Savings9,561.17Colo Trust 80019,561.17Colo Trust 8002897,025.15First Bark Checking11,577.06UMB-2016 Reveue Fund 131.14,788.49UMB-2016 Reserve Fund 131.3379,820.85Total Checking/Savings1,304,658.26Accounts Receivable14,000.00Accounts Receivable14,000.00Total Accounts Receivable14,000.00Other Current Assets299,389.16Property Tax Rec-Obert Service209,389.16Total Other Current Assets256,084.22Total Other Current Assets256,084.22Total Current Assets1,576,742.48TOTAL ASSETS1,576,742.48LIABILLTIES & EQUITY1,166.81Current Liabilities3,166.81Accounts Payable3,166.81Accounts Payable3,166.81Current Liabilities220,389.16Deferred Property Tax Rev-Gen46,695.06Deferred Property Tax Rev-Gen24,695.06Deferred Property Tax Rev-Gen24,695.06Deferred Property Tax Rev-Gen24,695.06Deferred Property Tax Rev-Gen24,695.05Deferred Property Tax Rev-Debt209,389.16Interest Payable3,166.81Other Current Liabilities283,589.53Long Term Liabilities283,589.53Long Term Liabilities4,200.000.00Series 2016 Bonds4,820.000.00Total Long Term Liabilities5,203,589.53Equity4,153,444.01Opening Balance Equity4,153,444.01	ASSETS	
Colo Trust 4001 9,561.17   Colo Trust 8002 897,026.15   First Bank Checking 11,577.06   UMB-2016 Bond Fund 131.1 4,788.49   UMB-2016 Bond Fund 131.1 4,788.49   UMB-2016 Receivable 14,000.00   Accounts Receivable 14,000.00   Accounts Receivable 14,000.00   Other Current Assets 209,389.16   Property Tax Rec-General Fund 46,695.06   Property Tax Rec-General Fund 268,084.22   Total Other Current Assets 258,084.22   Total Other Current Assets 1,576,742.48   ULABILITIES & EQUITY 1,576,742.48   LIABILITIES & EQUITY 1,166.81   Total Accounts Payable 3,166.81   Accounts Payable 3,166.81   Accounts Payable 22,338.50   Deferred Property Tax Rev-Gen 48,695.06   Deferred Property Tax Rev-Gen 48,695.06   Deferred Property Tax Rev-Gen 209,389.16   Interest Payable 22,338.50   Total Other Current Liabilities 280,422.72   Total Current Liabilities		
Colo Trust 8002897,026.15First Bank Checking11,577.06UMB-2016 Revenue Fund 131.21.884.54UMB-2016 Revenue Fund 131.14,788.49UMB-2016 Reserve Fund 131.3379,820.85Total Checking/Savings1.304,658.26Accounts Receivable14,000.00Accounts Receivable14,000.00Total Accounts Receivable14,000.00Other Current Assets299,389.16Property Tax Rec -General Fund48,695.06Property Tax Rec -General Fund209,389.16Total Other Current Assets255,084.22Total Other Current Assets1,576,742.48ULABILITIES & EQUITY1,576,742.48LIABILITIES & EQUITY3,166.81Current Liabilities209,389.16Accounts Payable3,166.81Cother Current Liabilities209,389.16Deferred Property Tax Rev-Gen48,695.06Deferred Property Tax Rev-Gen48,695.05Long Term Liabilities220,338.50Total Current Liabilities280,422.72Total Current Liabilities280,535Long Term Liabilities4,920,000.00Series 2016 Bonds4,820,000.00Total Long Term Liabilities5,203,589.53Equity0pening Balance Equity4,153,444.01Retained Earnings24,825.70Net Income27		
First Bank Checking11,577.06UMB-2016 Revenue Fund 131.21,884.54UMB-2016 Bond Fund 131.14,788.49UMB-2016 Reserve Fund 131.3379.820.85Total Checking/Savings1,304.658.26Accounts Receivable14,000.00Accounts Receivable14,000.00Other Current Assets209.389.16Property Tax Rec -General Fund48.695.06Property Tax Rec -Debt Service209.389.16Total Other Current Assets258.084.22Total Other Current Assets1,576,742.48TOTAL ASSETS1,576,742.48LIABILLITIES & EQUITY1,166.81Current Liabilities3,166.81Other Current Liabilities209.389.16Deferred Property Tax Rev-Gen48,695.06Deferred Property Tax Rev-Gen48,695.05Long Term Liabilities280.422.72Total Current Liabilities280.422.72Total Current Liabilities280.589.53Long Term Liabilities4,153.444.01Retained Earnings24,825.70Net Income271,771.26Total Equity-3,526.847.05		
UMB-2016 Revenue Fund 131.21.884.54UMB-2016 Reserve Fund 131.3379,820.85Total Checking/Savings1.304.658.26Accounts Receivable14,000.00Accounts Receivable14,000.00Total Accounts Receivable14,000.00Other Current Assets209,389.16Property Tax Rec-General Fund48,695.06Property Tax Rec-General Fund48,695.06Deferred Property Tax Rev-Gen48,695.06Accounts Payable3,166.81Other Current Liabilities209,389.16Accounts Payable20,338.50Total Accounts Payable209,389.16Deferred Property Tax Rev-Gen48,695.06Deferred Property Tax Rev-Gen48,695.06Deferred Property Tax Rev-Gen283,509.53Long Term Liabilities280,422.72Total Current Liabilities280,422.72Total Current Liabilities4,820,000.00Series 2016 Bonds4,820,000.00Total Long Term Liabilities5,203,589.53Equity24,825.70Net Income271,771.26Total Equity-3,626,847.05		
UMB-2016 Bond Fund 131.14,788.49UMB-2016 Reserve Fund 131.3379,820.85Total Checking/Savings1,304,658.26Accounts Receivable14,000.00Total Accounts Receivable14,000.00Other Current Assets209,389.16Property Tax Rec-Debt Service209,389.16Total Other Current Assets268,084.22Total Current Assets1,576,742.48LIABILITIES & EQUITY1,676,742.48Liabilities3,166.81Current Liabilities3,166.81Current Liabilities209,389.16Current Liabilities209,389.16Current Liabilities3,166.81Other Current Liabilities209,389.16Current Liabilities209,389.16Current Liabilities209,389.16Current Liabilities209,389.16Current Liabilities209,389.16Current Liabilities209,389.16Other Current Liabilities283,599.53Long Term Liabilities283,599.53Long Term Liabilities283,599.53Long Term Liabilities4,820,000.00Series 2016 Bonds4,820,000.00Total Long Term Liabilities5,203,589.53Equity-4,153,444.01Retained Earnings24,825.70Net Income271,771,28Total Equity-3,626,847.05		
UMB-2016 Reserve Fund 131.3379,820.85Total Checking/Savings1,304,658.26Accounts Receivable14,000.00Total Accounts Receivable14,000.00Other Current Assets209,389.16Property Tax Rec-General Fund48,695.06Property Tax Rec-General Fund209,389.16Total Other Current Assets268,084.22Total Other Current Assets268,084.22Total Current Assets1,576,742.48IABILITIES & EQUITY1,576,742.48LIABILITIES & EQUITY3,166.81Current Liabilities3,166.81Accounts Payable3,166.81Accounts Payable2,338.50Deferred Property Tax Rev-Gen209,389.16Deferred Property Tax Rev-Gen209,389.16Deferred Property Tax Rev-Gen209,389.16Deferred Property Tax Rev-Gen209,389.16Deferred Property Tax Rev-Debt209,389.16Interest Payable22,338.50Total Current Liabilities280,422.72Total Other Current Liabilities283,589.53Long Term Liabilities4,820,000.00Series 2016 Bonds4,820,000.00Total Long Term Liabilities5,203,589.53Equity4,153,444.01Retained Earnings254,825.70Net Income271,771.26Total Equity-3,626,847.05		
Accounts Receivable14,000.00Total Accounts Receivable14,000.00Other Current Assets14,000.00Property Tax Rec-General Fund48,695.06Property Tax Rec-Debt Service209,389.16Total Other Current Assets258,084.22Total Other Current Assets1,576,742.48TOTAL ASSETS1,576,742.48LIABILITIES & EQUITY1,166.81Liabilities3,166.81Accounts Payable3,166.81Other Current Liabilities209,389.16Deferred Property Tax Rev-Gen48,695.06Deferred Property Tax Rev-Gen209,389.16Interest Payable22,338.50Total Other Current Liabilities280,422.72Total Other Current Liabilities283,589.53Long Term Liabilities283,589.53Long Term Liabilities4,820,000.00Total Long Term Liabilities5,203,589.53Equity4,153,444.01Qpening Balance Equity4,153,444.01Retained Earnings271,771.26Total Equity-3,626,847.05		
Accounts Receivable14,000.00Total Accounts Receivable14,000.00Other Current Assets14,000.00Property Tax Rec-General Fund48,695.06Property Tax Rec-Debt Service209,389.16Total Other Current Assets258,084.22Total Other Current Assets1,576,742.48TOTAL ASSETS1,576,742.48LIABILITIES & EQUITY1,166.81Liabilities3,166.81Accounts Payable3,166.81Accounts Payable3,166.81Other Current Liabilities209,389.16Deferred Property Tax Rev-Gen48,695.06Deferred Property Tax Rev-Gen209,389.16Interest Payable22,338.50Total Other Current Liabilities280,422.72Total Current Liabilities283,589.53Long Term Liabilities100,000.00Series 2016 Bonds4,820,000.00Total Long Term Liabilities5,203,589.53Equity-4,153,444.01Retained Earnings248,857.00Net Income271,771.26Total Equity-3,626,847.05	Total Checking/Savings	1,304,658.26
Total Accounts Receivable14,000.00Other Current Assets209,389.16Property Tax Rec -General Fund48,695.06Property Tax Rec-Debt Service209,389.16Total Other Current Assets258,084.22Total Other Current Assets1,576,742.48IABBILITIES & EQUITY1,576,742.48LIABILITIES & EQUITY1,576,742.48LIABILITIES & EQUITY3,166.81Current Liabilities3,166.81Accounts Payable3,166.81Other Current Liabilities229,339.16Interest Payable22,338.50Total Other Current Liabilities280,422.72Total Other Current Liabilities283,589.53Long Term Liabilities283,589.53Long Term Liabilities4,820,000.00Series 2016 Bonds4,820,000.00Total Long Term Liabilities5,203,589.53Equity-4,153,444.01Retained Earnings254,825.70Net Income271,771.26Total Equity-3,626,847.05	Accounts Receivable	
Other Current Assets48,695.06Property Tax Rec-Debt Service209,389.16Total Other Current Assets258,084.22Total Other Current Assets1,576,742.48TOTAL ASSETS1,576,742.48LIABILITIES & EQUITY1,1576,742.48Liabilities200,389.16Accounts Payable3,166.81Accounts Payable3,166.81Accounts Payable3,166.81Other Current Liabilities209,389.16Deferred Property Tax Rev-Gen48,695.06Deferred Property Tax Rev-Debt209,389.16Interest Payable22,338.50Total Other Current Liabilities280,422.72Total Current Liabilities283,589.53Long Term Liabilities4,820,000.00Series 2016 Bonds4,820,000.00Total Laong Term Liabilities5,203,589.53Equity0pening Balance Equity4,153,444.01Retained Earnings254,825.70Net Income271,771.26Total Equity-3,626,847.05	Accounts Receivable	14,000.00
Property Tax Rec -General Fund48,695.06Property Tax Rec-Debt Service209,389.16Total Other Current Assets258,084.22Total Current Assets1,576,742.48TOTAL ASSETS1,576,742.48LIABILITIES & EQUITY1,1576,742.48LIABILITIES & EQUITY3,166.81Liabilities3,166.81Current Liabilities3,166.81Other Current Liabilities209,389.16Deferred Property Tax Rev-Gen48,695.06Deferred Property Tax Rev-Debt209,389.16Interest Payable22,338.50Total Other Current Liabilities280,422.72Total Other Current Liabilities283,589.53Long Term Liabilities4,820,000.00Series 2016 Bonds4,820,000.00Total Long Term Liabilities5,203,589.53Equity254,825.70Net Income271,771.26Total Equity-3,626,847.05	Total Accounts Receivable	14,000.00
Property Tax Rec-Debt Service209,389.16Total Other Current Assets258,084.22Total Current Assets1,576,742.48TOTAL ASSETS1,576,742.48LIABILITIES & EQUITY1,1516,742.48LIABILITIES & EQUITY3,166.81Current Liabilities3,166.81Accounts Payable3,166.81Other Current Liabilities209,389.16Deferred Property Tax Rev-Gen48,695.06Deferred Property Tax Rev-Debt209,389.16Interest Payable22,338.50Total Other Current Liabilities283,589.53Long Term Liabilities283,589.53Long Term Liabilities4,820,000.00Total Long Term Liabilities4,920,000.00Total Long Term Liabilities5,203,589.53Equity4,153,444.01Retained Earnings254,825.70Net Income271,771.26Total Equity-3,626,847.05		
Total Other Current Assets258,084.22Total Current Assets1,576,742.48TOTAL ASSETS1,576,742.48LIABILITIES & EQUITY1,1576,742.48LiabilitiesCurrent LiabilitiesAccounts Payable3,166.81Accounts Payable3,166.81Other Current Liabilities209,389.16Deferred Property Tax Rev-Gen48,695.06Deferred Property Tax Rev-Debt209,389.16Interest Payable22,338.50Total Other Current Liabilities280,422.72Total Other Current Liabilities283,589.53Long Term Liabilities4,820,000.00Series 2016 Bonds4,820,000.00Total Long Term Liabilities5,203,589.53Equity Opening Balance Equity Retained Earnings Net Income-4,153,444.01 254,825.70 271,771.26Total Equity-3,626,847.05		
Total Current Assets1,576,742.48TOTAL ASSETS1,576,742.48LIABILITIES & EQUITY Liabilities Accounts Payable Accounts Payable3,166.81Other Current Liabilities Deferred Property Tax Rev-Gen Deferred Property Tax Rev-Debt Interest Payable3,166.81Other Current Liabilities Deferred Property Tax Rev-Debt Interest Payable209,389.16 22,338.50Total Other Current Liabilities Bond Payable280,422.72 283,589.53Long Term Liabilities Bond Payable Series 2016 Bonds100,000.00 4,820,000.00Total Long Term Liabilities4,920,000.00 2,000.00Total Liabilities5,203,589.53Equity Opening Balance Equity Retained Earnings Net Income4,153,444.01 254,825.70 271,771.26Total Equity-4,153,444.01 254,825.70Total Equity-3,626,847.05	Property Tax Rec-Debt Service	209,389.16
TOTAL ASSETS1,576,742.48LIABILITIES & EQUITY Liabilities Current Liabilities Accounts Payable3,166.81Accounts Payable3,166.81Accounts Payable3,166.81Other Current Liabilities Deferred Property Tax Rev-Gen Deferred Property Tax Rev-Debt Interest Payable48,695.06Deferred Property Tax Rev-Debt Interest Payable209,389.16209,389.16 209,389.16280,422.72Total Other Current Liabilities Bond Payable Series 2016 Bonds283,589.53Long Term Liabilities Bond Payable Series 2016 Bonds4,820,000.00Total Long Term Liabilities Bond Payable Series 2016 Bonds4,920,000.00Total Long Term Liabilities Series 2016 Bonds4,820,000.00Total Long Term Liabilities Series 2016 Bonds2,203,589.53Equity Opening Balance Equity Retained Earnings Net Income-4,153,444.01 254,825.70 254,825.70Total Equity-3,626,847.05	Total Other Current Assets	258,084.22
LIABILITIES & EQUITY Liabilities Current Liabilities Accounts Payable Accounts Payable 3,166.81 Total Accounts Payable 3,166.81 Other Current Liabilities Deferred Property Tax Rev-Gen 48,695.06 Deferred Property Tax Rev-Debt 209,389.16 Interest Payable 22,338.50 Total Other Current Liabilities 280,422.72 Total Current Liabilities Bond Payable Bond Payable Series 2016 Bonds Total Long Term Liabilities Equity Opening Balance Equity Retained Earnings Net Income Total Equity Octal Equity Octal Equity Cotal Equi	Total Current Assets	1,576,742.48
LiabilitiesCurrent LiabilitiesAccounts PayableAccounts PayableAccounts PayableTotal Accounts Payable3,166.81Other Current LiabilitiesDeferred Property Tax Rev-Gen48,695.06Deferred Property Tax Rev-Debt209,389.16Interest Payable22,338.50Total Other Current Liabilities280,422.72Total Other Current Liabilities283,589.53Long Term LiabilitiesBond PayableSeries 2016 Bonds4,820,000.00Total Long Term Liabilities5,203,589.53EquityOpening Balance EquityActined Earnings254,825.70Net IncomeTotal Equity-3,626,847.05	TOTAL ASSETS	1,576,742.48
Other Current Liabilities48,695.06Deferred Property Tax Rev-Gen209,389.16Interest Payable22,338.50Total Other Current Liabilities280,422.72Total Current Liabilities283,589.53Long Term Liabilities100,000.00Series 2016 Bonds4,820,000.00Total Long Term Liabilities4,920,000.00Total Long Term Liabilities5,203,589.53Equity0pening Balance EquityOpening Balance Equity-4,153,444.01Retained Earnings254,825.70Net Income271,771.26Total Equity-3,626,847.05	Liabilities Current Liabilities Accounts Payable	3,166.81
Deferred Property Tax Rev-Gen48,695.06Deferred Property Tax Rev-Debt209,389.16Interest Payable22,338.50Total Other Current Liabilities280,422.72Total Current Liabilities283,589.53Long Term Liabilities100,000.00Series 2016 Bonds4,820,000.00Total Long Term Liabilities4,920,000.00Series 2016 Bonds5,203,589.53Equity-4,153,444.01Retained Earnings254,825.70Net Income271,771.26Total Equity-3,626,847.05	Total Accounts Payable	3,166.81
Deferred Property Tax Rev-Debt209,389.16Interest Payable22,338.50Total Other Current Liabilities280,422.72Total Current Liabilities283,589.53Long Term Liabilities100,000.00Series 2016 Bonds4,820,000.00Total Long Term Liabilities4,920,000.00Total Liabilities5,203,589.53Equity5,203,589.53Copening Balance Equity-4,153,444.01Retained Earnings254,825.70Net Income271,771.26Total Equity-3,626,847.05	Other Current Liabilities	
Deferred Property Tax Rev-Debt209,389.16Interest Payable22,338.50Total Other Current Liabilities280,422.72Total Current Liabilities283,589.53Long Term Liabilities100,000.00Series 2016 Bonds4,820,000.00Total Long Term Liabilities4,920,000.00Total Liabilities5,203,589.53Equity5,203,589.53Copening Balance Equity-4,153,444.01Retained Earnings254,825.70Net Income271,771.26Total Equity-3,626,847.05	Deferred Property Tax Rev-Gen	48,695.06
Total Other Current Liabilities280,422.72Total Current Liabilities283,589.53Long Term Liabilities283,589.53Bond Payable100,000.00Series 2016 Bonds4,820,000.00Total Long Term Liabilities4,920,000.00Total Liabilities5,203,589.53Equity-4,153,444.01Retained Earnings254,825.70Net Income271,771.26Total Equity-3,626,847.05		209,389.16
Total Current Liabilities283,589.53Long Term Liabilities100,000.00Bond Payable100,000.00Series 2016 Bonds4,820,000.00Total Long Term Liabilities4,920,000.00Total Liabilities5,203,589.53Equity5,203,589.53Equity-4,153,444.01Retained Earnings254,825.70Net Income271,771.26Total Equity-3,626,847.05	Interest Payable	22,338.50
Long Term Liabilities100,000.00Bond Payable100,000.00Series 2016 Bonds4,820,000.00Total Long Term Liabilities4,920,000.00Total Liabilities5,203,589.53Equity-4,153,444.01Opening Balance Equity-4,153,444.01Retained Earnings254,825.70Net Income271,771.26Total Equity-3,626,847.05	Total Other Current Liabilities	280,422.72
Bond Payable 100,000.00   Series 2016 Bonds 4,820,000.00   Total Long Term Liabilities 4,920,000.00   Total Liabilities 5,203,589.53   Equity -4,153,444.01   Opening Balance Equity -4,153,444.01   Retained Earnings 254,825.70   Net Income 271,771.26   Total Equity -3,626,847.05	Total Current Liabilities	283,589.53
Series 2016 Bonds 4,820,000.00   Total Long Term Liabilities 4,920,000.00   Total Liabilities 5,203,589.53   Equity -4,153,444.01   Retained Earnings 254,825.70   Net Income 271,771.26   Total Equity -3,626,847.05	Long Term Liabilities	
Total Long Term Liabilities4,920,000.00Total Liabilities5,203,589.53Equity Opening Balance Equity Retained Earnings Net Income-4,153,444.01 254,825.70 271,771.26Total Equity-3,626,847.05	Bond Payable	100,000.00
Total Liabilities 5,203,589.53   Equity -4,153,444.01   Opening Balance Equity -4,153,444.01   Retained Earnings 254,825.70   Net Income 271,771.26   Total Equity -3,626,847.05	Series 2016 Bonds	4,820,000.00
Equity-4,153,444.01Opening Balance Equity-4,153,444.01Retained Earnings254,825.70Net Income271,771.26Total Equity-3,626,847.05	Total Long Term Liabilities	4,920,000.00
Opening Balance Equity -4,153,444.01   Retained Earnings 254,825.70   Net Income 271,771.26   Total Equity -3,626,847.05	Total Liabilities	5,203,589.53
Retained Earnings 254,825.70   Net Income 271,771.26   Total Equity -3,626,847.05		
Net Income 271,771.26   Total Equity -3,626,847.05		
<b>Total Equity</b> -3,626,847.05		
	Net Income	271,771.26
TOTAL LIABILITIES & EQUITY 1,576,742.48	Total Equity	-3,626,847.05
	TOTAL LIABILITIES & EQUITY	1,576,742.48

3:01 PM 05/09/23 Accrual Basis

## Elbert & Highway 86 Metro District Profit & Loss Budget vs. Actual

January through April 2023

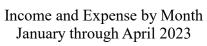
					TOTAL				
	Apr 23	Budget	\$ Over Budget	% of Budget	Jan - Apr 23	Budget	\$ Over Budget	% of Budget	
rdinary Income/Expense									
Income									
Tax Collections									
Current - O&M	4,417.85	10,852.59	-6,434.74	40.71%	44,326.94	43,410.28	916.66	102.11%	
Current - Debt	18,996.75	30,232.25	-11,235.50	62.84%	190,605.84	120,929.00	69,676.84	157.62%	
SOT - O&M	1,106.18	759.67	346.51	145.61%	3,185.91	3,038.64	147.27	104.85%	
SOT - Debt	4,756.56	2,116.25	2,640.31	224.76%	13,699.38	8,465.00	5,234.38	161.84%	
Delinquent Interest - O&M	6.68				6.68				
Delinquent Interest - Debt	28.68				28.68				
Total Tax Collections	29,312.70	43,960.76	-14,648.06	66.68%	251,853.43	175,842.92	76,010.51	143.23%	
Fees									
Facility Fees	14,000.00				28,000.00				
Total Fees	14,000.00				28,000.00				
Interest Income - Debt Service	5,118.31	625.00	4,493.31	818.93%	17,882.09	2,500.00	15,382.09	715.28%	
Interest Income	38.94	12.50	26.44	311.52%	105.41	50.00	55.41	210.82%	
Total Income	48,469.95	44,598.26	3,871.69	108.68%	297,840.93	178,392.92	119,448.01	166.96%	
Expense									
Audit	0.00	750.00	-750.00	0.0%	0.00	3,000.00	-3,000.00	0.0%	
Bank Service Charges									
Bank Fees - Debt	78.64				299.59				
Lender/ Trustee Fees	1,500.00	250.00	1,250.00	600.0%	1,500.00	1,000.00	500.00	150.0%	
Bank Service Charges - Other	1.28				2.56				
Total Bank Service Charges	1,579.92	250.00	1,329.92	631.97%	1,802.15	1,000.00	802.15	180.22%	
Bond Expense									
Debt Service Principal	0.00	8,333.33	-8,333.33	0.0%	0.00	33,333.32	-33,333.32	0.0%	
Debt Service Interest	0.00	22,338.50	-22,338.50	0.0%	0.00	89,354.00	-89,354.00	0.0%	
Total Bond Expense	0.00	30,671.83	-30,671.83	0.0%	0.00	122,687.32	-122,687.32	0.0%	
Copies & Postage	0.00				152.90				
Dues and Subscriptions	6.18	833.33	-827.15	0.74%	597.35	3,333.32	-2,735.97	17.92%	
Election	0.00	166.66	-166.66	0.0%	25.00	666.64	-641.64	3.75%	
Insurance	0.00	666.66	-666.66	0.0%	0.00	2,666.64	-2,666.64	0.0%	
Miscellaneous	0.00	416.66	-416.66	0.0%	30.08	1,666.64	-1,636.56	1.81%	

#### 3:01 PM 05/09/23 Accrual Basis

# Elbert & Highway 86 Metro District Profit & Loss Budget vs. Actual

January through April 2023

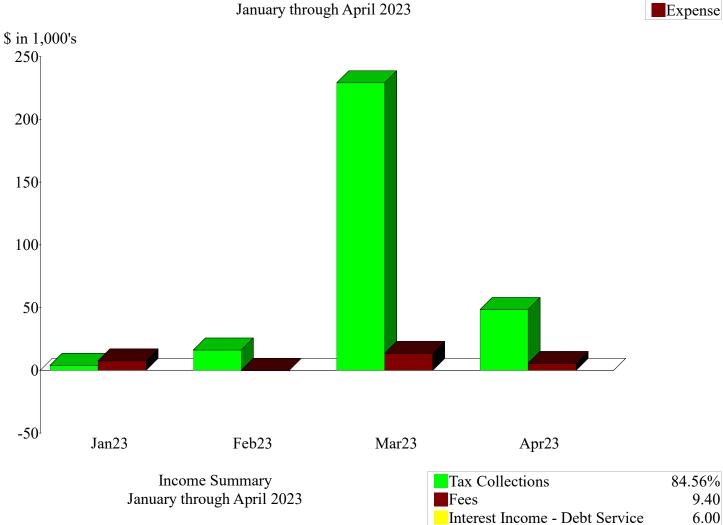
			Budget \$ Over Budget	% of Budget	TOTAL			
	Apr 23 Budge	Budget			Jan - Apr 23	Budget	\$ Over Budget	% of Budget
Professional Fees								
District Mmgt / Accounting	2,500.00	2,500.00	0.00	100.0%	10,000.00	10,000.00	0.00	100.0%
Landscaping Maintenance	0.00	625.00	-625.00	0.0%	0.00	2,500.00	-2,500.00	0.0%
Legal	0.00	833.34	-833.34	0.0%	0.00	3,333.36	-3,333.36	0.0%
Total Professional Fees	2,500.00	3,958.34	-1,458.34	63.16%	10,000.00	15,833.36	-5,833.36	63.16%
Repairs & Replacements	0.00				5,295.00			
Road Repairs & Maintenance	0.00	833.33	-833.33	0.0%	0.00	3,333.32	-3,333.32	0.0%
Treasurer's Collection Fee - GF	132.73	325.58	-192.85	40.77%	1,330.00	1,302.32	27.68	102.13%
Treasurers Collection Fee - DS	570.76	907.00	-336.24	62.93%	5,719.03	3,628.00	2,091.03	157.64%
Utilities	706.36	125.00	581.36	565.09%	1,118.16	500.00	618.16	223.63%
Total Expense	5,495.95	39,904.39	-34,408.44	13.77%	26,069.67	159,617.56	-133,547.89	16.33%
Net Income	42,974.00	4,693.87	38,280.13	915.54%	271,771.26	18,775.36	252,995.90	1,447.49%



Income

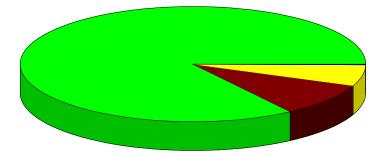
0.04

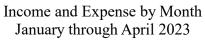
\$297,840.93



Interest Income

Total





Income

